



TECHNICAL DATA

The single-acting spreaders have a built-in pressure cylinder and a movable "jaw" with spring return. The HS types are directly coupled to a hand pump and can be used in any position. In contrast, the ESH 10 and CS types are connected to an external pump (see page 3) via a pressure hose.

The spreaders offer a wide variety of applications. Whether for scrapping or demolition work in rescue or disaster service, industry, and many other fields the spreaders fulfill their service wherever something has to be lifed or spreaded.

c

mm

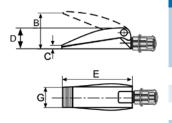
mm

53

- 5 models, 80 to 120 mm Spreading width
- Spreader without pump (ESH 10; CS)
- spreader with pump (HS)
- With spring return (ESH, CS, HS)
- Corrosion protected
- Good weight / capacity ratio
- Slip-proof spreading surfaces

Remark

only spreader, max. 700 bar



Description

ESH 10

mm

mm

85

Dimensions											
Description	Order No.	ki	Capacity kN at 700 bar		Spreading size	Displacement	Spreading class	Weight			
		Тор	Top at P Pull		mm	cm³	tn	kg			
ESH 10	38014507	9	-	spring	85	11	1	1.8			

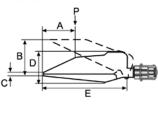
E

mm

168

mm

46





Description	Order No.	Capacity kN at 700 bar		Spreading size	Displacement	Spreading class	Weight	
		Тор	at P Pull		mm	cm³	tn	kg
CS 20-120	38361800	20	44	Spring	120	30	2	5.4
CS 50-120	38361900	50	110	Spring	120	66	5	15.0

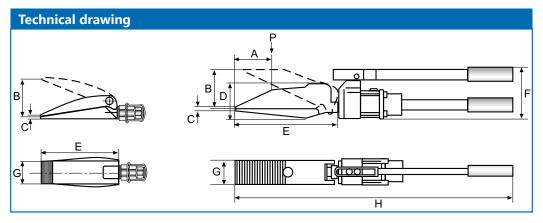
Description	A mm	B mm	C mm	D mm	E mm	G mm	Remark
CS 20-120	98	120	9	90	240	66	only spreader, max. 800 bar
CS 50-120	150	132	12	102	305	110	only spreader, max. 800 bar

TECHNICAL DATA



Dimensions											
Description	Order No.	Capacity kN at 700 bar			Sprea- ding size	Dis- place- ment	max. Pump force	Numbers of pump stroke	Sprea- ding class	Weight	
		Тор	at P	Pull	mm	cm³	N		tn	kg	
HS 20-120	37284	20	44	Spring	120	30	300	25	2	8.8	
HS 50-120	38911900	50	110	Spring	120	66	300	55	5	18.0	

Description	A mm	B mm	C mm	D mm	E mm	F mm	G mm	H mm	Remark
HS 20-120	98	120	9	90	240	120	66	700	with attached hand pump P15-8, max. 800 bar
HS 50-120	150	132	12	102	305	120	110	730	with attached hand pump P15-8, max. 800 bar









For type ESH, please order the pump with max. 700 bar operating pressure! The spreaders can be connected to the following pumps:











BAHCO DORTMUND



BAHCO GmbH & Co.KG

Martener Hellweg 60 DE- 44379 Dortmund

Phone

+49 231/91 72 11-0

Fax

+49 231/91 72 11-22

www.bahco.de

info@bahco.de

